
# Counting Carrots Clip Cards



### Carrot Counting Clip Cards

#### Instructions:

Print the clip cards.

Cut out the cards. Fold on the dotted line to hide the answer (on the back of the card.

After you assemble, laminate for durability, if desired.

Show student how to use the clip cards by determining more, less, or the right quantity. Student should place a clip on the card with her answer.

Student can turn over the card to check her own work. If she didn't get it right on the first try, have her count again.

#### Terms of Use:

This product may be used for your own classroom or personal use.

It may not be shared as a pdf file, on the web, or in any other way.


© Homeschool Share


#### Copyright Thanks:





### Which one has more?







SəX





#### Which one has more?





### Which one has more?







SƏL



#### Which one has more?








### Which one has less?





Xes




### Which one has less?








### Which one has less?






# səY (

#### Which one has less?









## Which one has eight? 8





səl (

### Which one has six? 6







SəX




# Which one has five? 5







səl 🧓


### Which one has seven? 7





### Which one has nine? q






Yes



### Which one has four? 4







Say



### Which one has three? 3






səX



### Which one has ten? 10





SƏJ

