

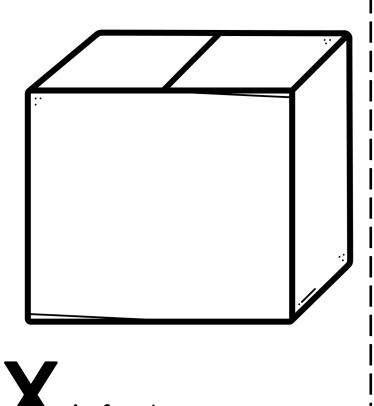
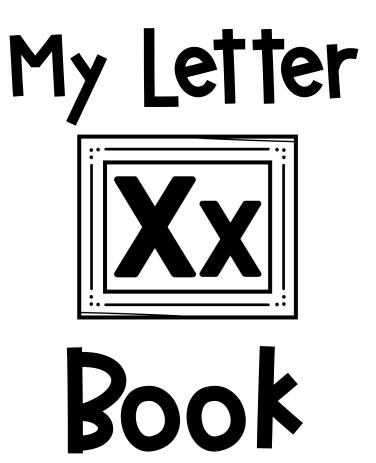
Directions: Cut and paste the X images to the X. Paste the X in your notebook.











Find the Letter

Directions: Cut out the book as one piece. Fold in half. Cut out cover piece. Glue to the front of the book.

Paste the back of the book to your notebook.

© Homeschool Share




Help the x-ray fish find the Xs.	K	X	T	y
	X	T	X	i
	X	k	C	þ
		X	X	В
	R	X	Y	X

Look for Letters


Directions: Cut book out as one piece. Fold in half. Let your student hunt for upper and lowercase letters in a magazine or newspaper.

Cut out the letters and paste them in this book.



F is for Fox

A-hunting we will go, A-hunting we will go, We'll catch a fox and put him in a box, And never let him go.



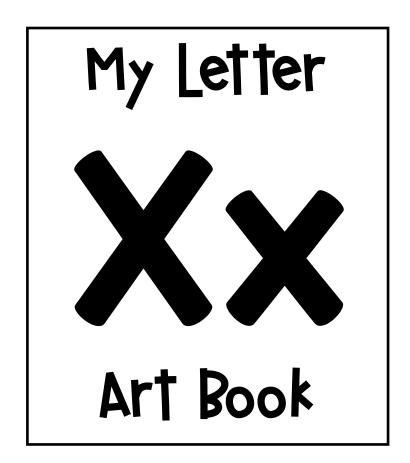
Letter Poem

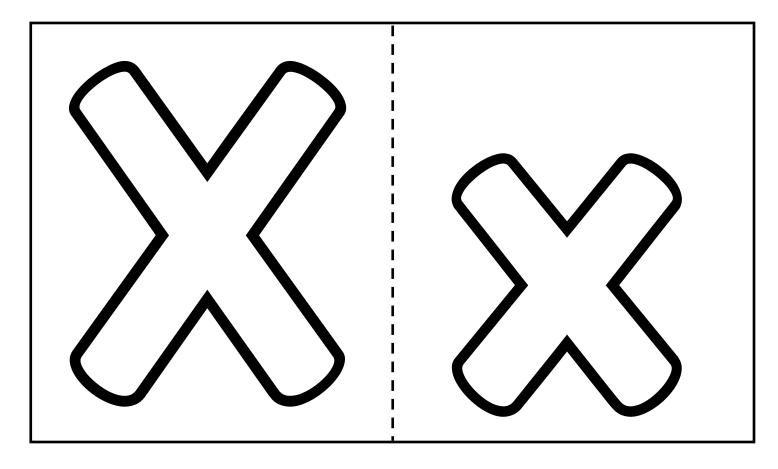
Directions: Paste the poem into your notebook.

Art Book

Directions: Decorate letters. Fold in half. Glue cover to the front of the book. Glue back of book to your notebook.

© Homeschool Share



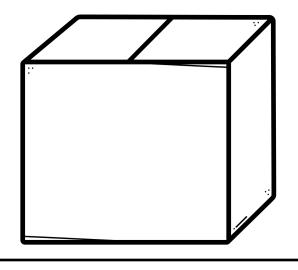



Fox in a Box

Directions: Cut out book as one piece. Fold in half. Paste "It's a FOX!" to the inside of the book. Glue back of the book to your alphabet notebook.

© Homeschool Share

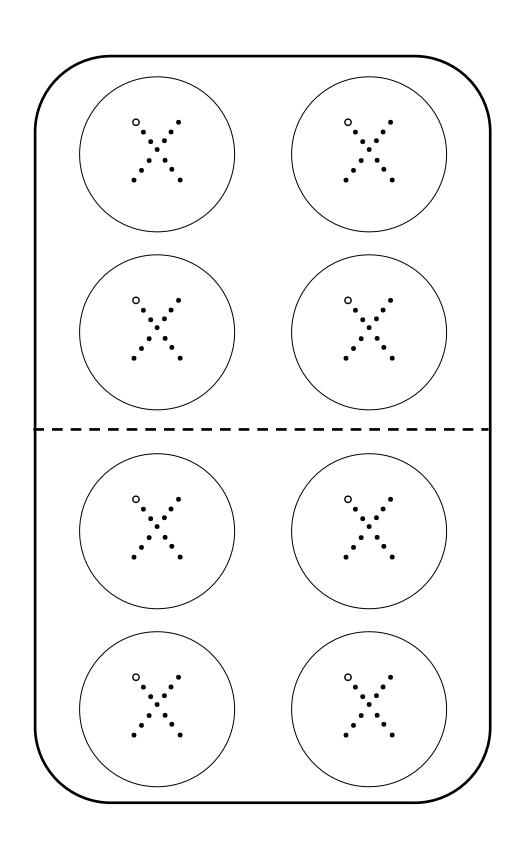
What's in the Box?






X Marks the Spot

Directions: Cut out book as one piece. Fold in half. Paste cover (next page) on the front. Have student trace the Xs.



Note: The name of the fish on the first page is Xiphias. The name of the bird on the first page is Xenops.



Cover piece for X Marks the Spot.

Terms of Use

This product may be used for your own classroom or personal use. It may not be shared as a pdf file, on the web, or in any other way. It should not be recreated or duplicated. © www.homeschoolshare.com

Clipart and Font Credits









BB Fonts KG Fonts