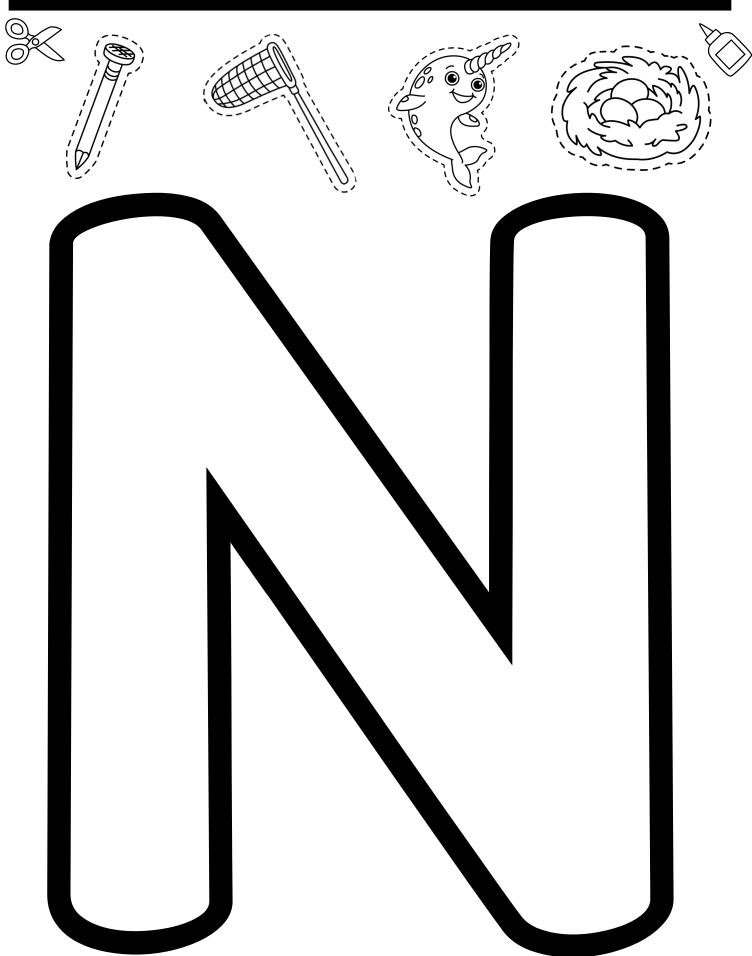
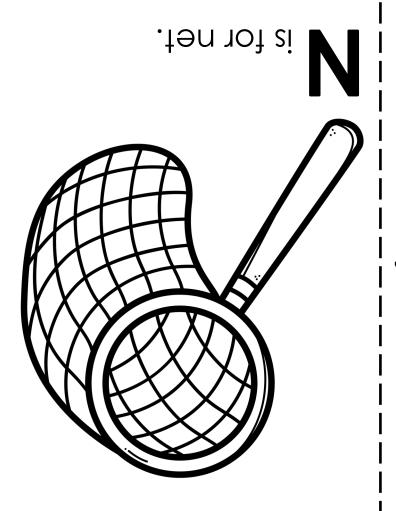


Directions: Cut and paste the N images to the N. Paste the N in your notebook.









My Letter
Nn
Nok

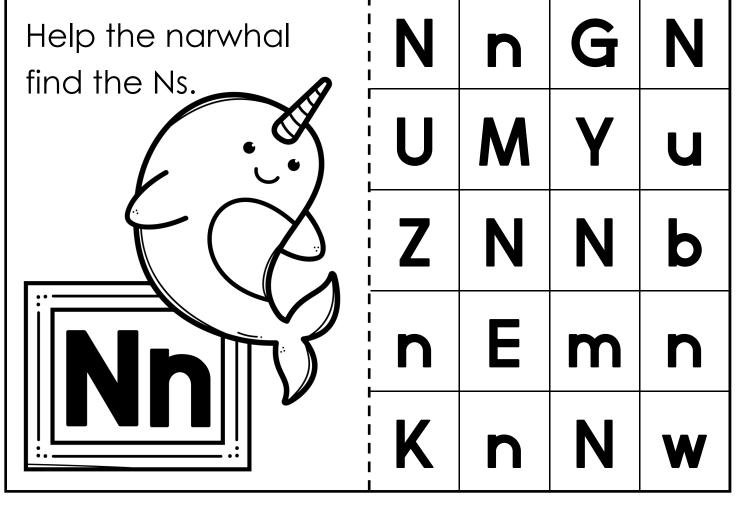
Find the Letter


Directions: Cut out the book as one piece. Fold in half. Cut out cover piece. Glue to the front of the book.

Paste the back of the book to your notebook.

© Homeschool Share







Letter Poem

Directions: Paste the poem into your notebook.


Noisy Nails-Motions

I use my hammer and five nails (Hold up five fingers.)
That's too noisy, my neighbor yells (Pretend to yell.)
I'll hammer them now before it's night! (Pretend to hammer.)
And to my neighbor I'll be polite. (Bow)

Look for Letters

Directions: Cut book out as one piece. Fold in half. Let your student hunt for upper and lowercase letters in a magazine or newspaper.

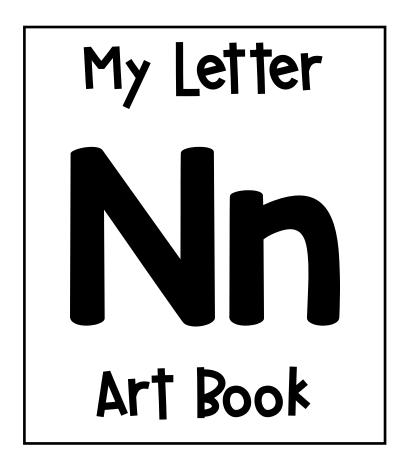
Cut out the letters and paste them in this book.



Art Book

Directions: Decorate letters. Fold in half. Glue cover to the front of the book. Glue back of book to your notebook.

© Homeschool Share



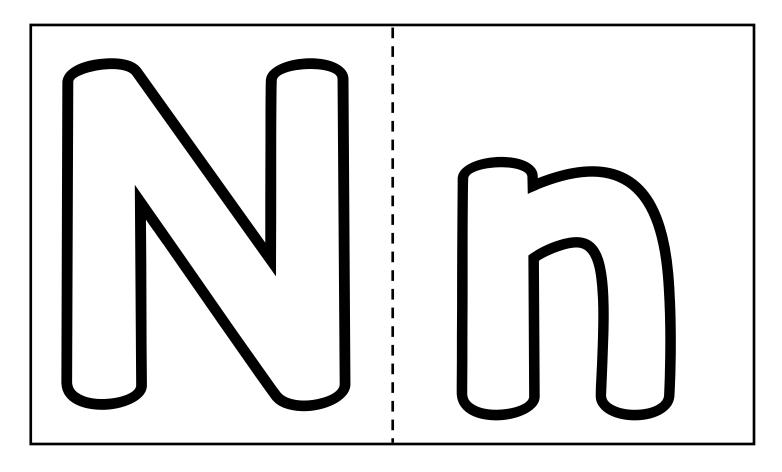


Plate FULL of Noodles Idea

Take a small paper plate. Let your student glue pieces of yarn all over the plate. Glue the back of the plate to your alphabet notebook.

Terms of Use

This product may be used for your own classroom or personal use. It may not be shared as a pdf file, on the web, or in any other way. It should not be recreated or duplicated. © www.homeschoolshare.com

Clipart and Font Credits







BB Fonts KG Fonts