

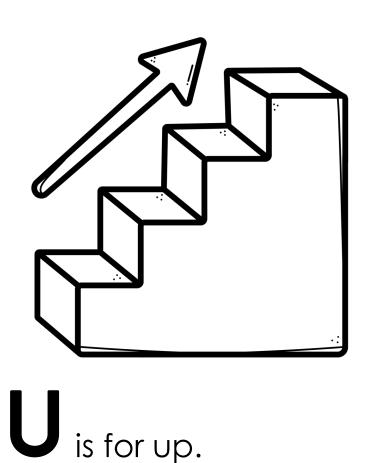
Directions: Cut and paste the U images to the U. Paste the U in your notebook.



Joseph Jo







My Letter Uul
Book


Find the Letter

Directions: Cut out the book as one piece. Fold in half. Cut out cover piece. Glue to the front of the book.

Paste the back of the book to your notebook.

© Homeschool Share





Color Umbrellas

We keep our umbrellas so perky and gay Ready and waiting for a rainy day.

Here is a green one to keep me dry When I open it up and hold it high.

Have you seen the umbrella that's red? It looks so nice held over my head.

The rain can get heavy, oh me, oh my, But the purple umbrella will keep me dry

I love the umbrella of pretty blue It's big enough for me and you!

The yellow umbrella is bright like the sun Jumping puddles with is it so much fun!

The orange umbrella is saved for showers The kind of rain that wakes up the flowers

Our umbrellas are fun and so nice to see Just look at them all, I'm sure you'll agree!

Poem by Susan M. Paprocki










Letter Poem

Directions: Paste the poem into your notebook.

Look for Letters

Directions: Cut book out as one piece. Fold in half. Let your student hunt for upper and lowercase letters in a magazine or newspaper.

Cut out the letters and paste them in this book.

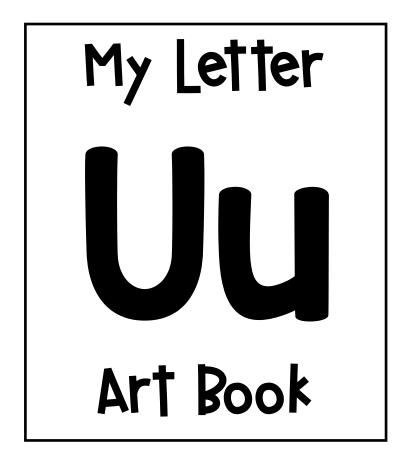


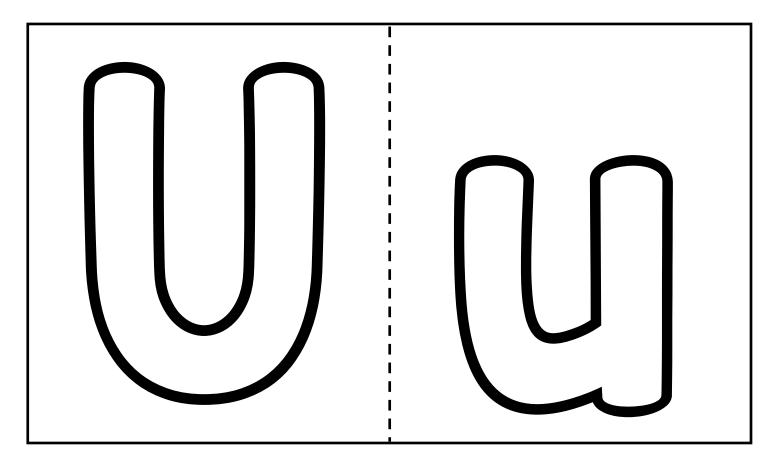
U is for Underground

Art Book

Directions: Decorate letters. Fold in half. Glue cover to the front of the book. Glue back of book to your notebook.

© Homeschool Share





Terms of Use

This product may be used for your own classroom or personal use. It may not be shared as a pdf file, on the web, or in any other way. It should not be recreated or duplicated. © www.homeschoolshare.com

Clipart and Font Credits







BB Fonts KG Fonts