

#### Find the Letter


**Directions:** Cut out the book as one piece. Fold in half. Cut out cover piece. Glue to the front of the book.


Paste the back of the book to your notebook.

© Homeschool Share



Help the octopus find the Os.	С	0	0	Ρ
	Q	Y	e	E
E CASE	0	R	0	0
	Ρ	0	С	G
	d	B	0	0





#### MacDonald's O Farm

Cut out shapes on solid black lines. Fold on dotted lines like an accordion (back and forth).


Glue back of last piece to your notebook.

Hint: You might want to tie a ribbon or string around your accordion before you glue the back to your lapbook.

#### Look for Letters

**Directions:** Cut book out as one piece. Fold in half. Let your student hunt for upper and lowercase letters in a magazine or newspaper.

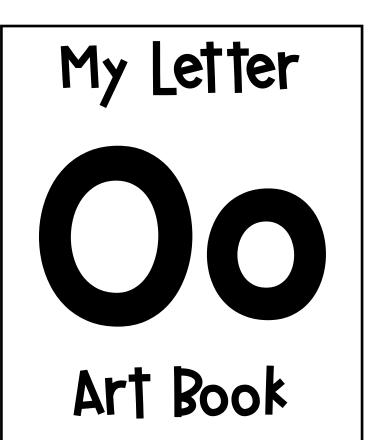
Cut out the letters and paste them in this book.

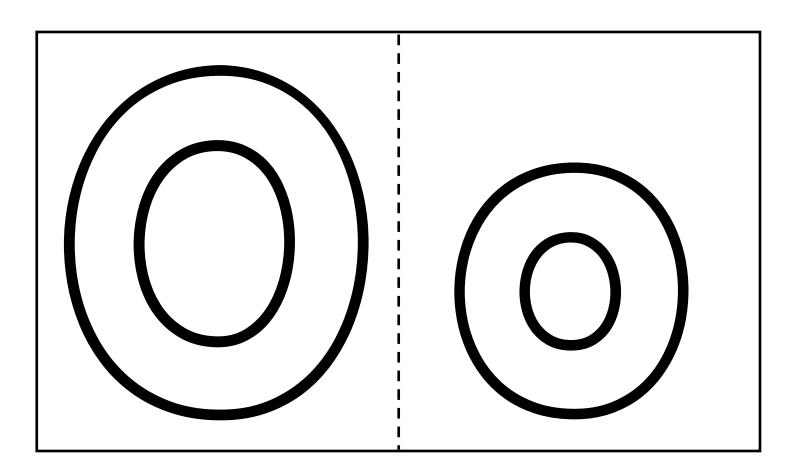


### Art Book

**Directions:** Decorate letters. Fold in half. Glue cover to the front of the book. Glue back of book to your notebook.

© Homeschool Share





## Terms of Use

This product may be used for your own classroom or personal use. It may not be shared as a pdf file, on the web, or in any other way. It should not be recreated or duplicated. © www.homeschoolshare.com

# **Clipart and Font Credits**



BB Fonts KG Fonts