
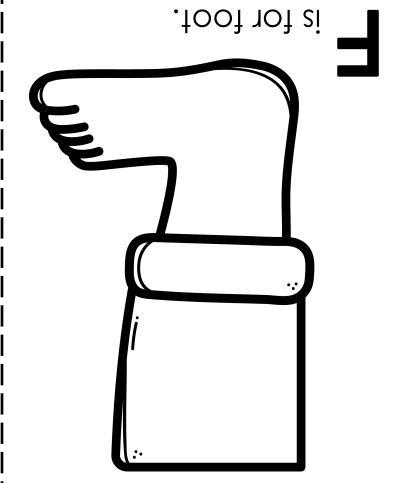
**Directions:** Cut and paste the F images to the F. Paste the F in your notebook.



Position in the second of the





My Letter Ff
Book

#### Find the Letter

**Directions:** Cut out the book as one piece. Fold in half. Cut out cover piece. Glue to the front of the book.


Paste the back of the book to your notebook.

© Homeschool Share



Help the frog find the Fs.	F	Е	p	f
	G	D	f	a
	C	f	X	0
	F	P	K	F
	g	E	f	b


F is the fighting Fire Truck
That's painted a flaming red.
When the signals blast
It follows fast
When the chief flies on ahead.
And buses pull to the curbing
At the siren's furious cry,
For early or late
They have to wait
When the Fire Truck flashes by.
Poem by Phyllis McGinley



## **Letter Poem**

**Directions:** Paste the poem into your notebook.






Directions: Use images as desired for your notebook.

### **Look for Letters**

**Directions:** Cut book out as one piece. Fold in half. Let your student hunt for upper and lowercase letters in a magazine or newspaper.

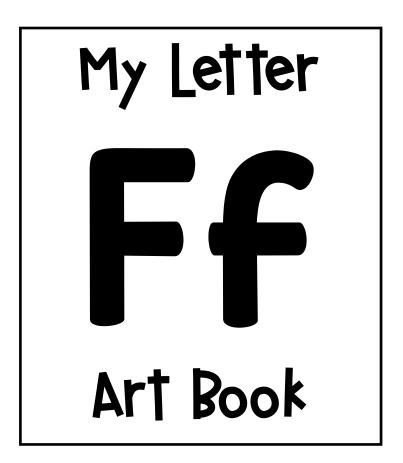
Cut out the letters and paste them in this book.

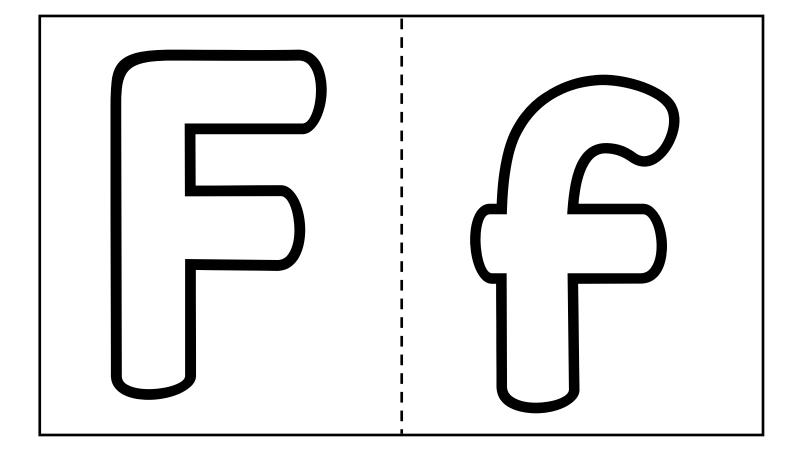


# Art Book

**Directions:** Decorate letters. Fold in half. Glue cover to the front of the book. Glue back of book to your notebook.

© Homeschool Share

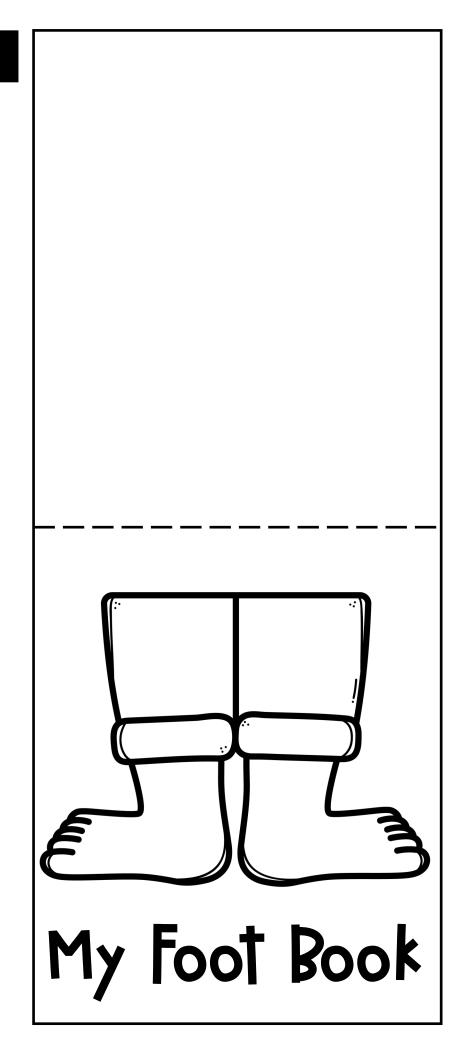




## My Foot Book

Directions: Cut book out as one piece. On the inside get a print (dip in paint or simply trace her foot and let her color it in. Fold book in half and paste the ink) of your student's foot. If you don't want to use paint or ink, you could back on to your F notebook page.

© Homeschool Share



#### Terms of Use

This product may be used for your own classroom or personal use. It may not be shared as a pdf file, on the web, or in any other way. It should not be recreated or duplicated. © www.homeschoolshare.com

# **Clipart and Font Credits**







BB Fonts KG Fonts