

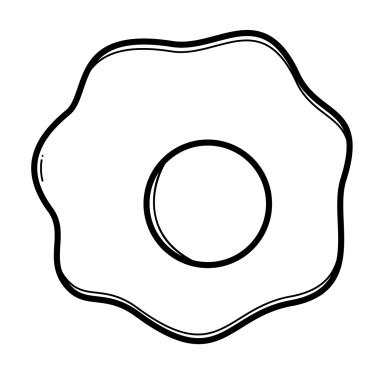
Directions: Cut and paste the E images to the E. Paste the E in your notebook.




is for envelope.

is for egg.








L is for eel.

My Letter



Book

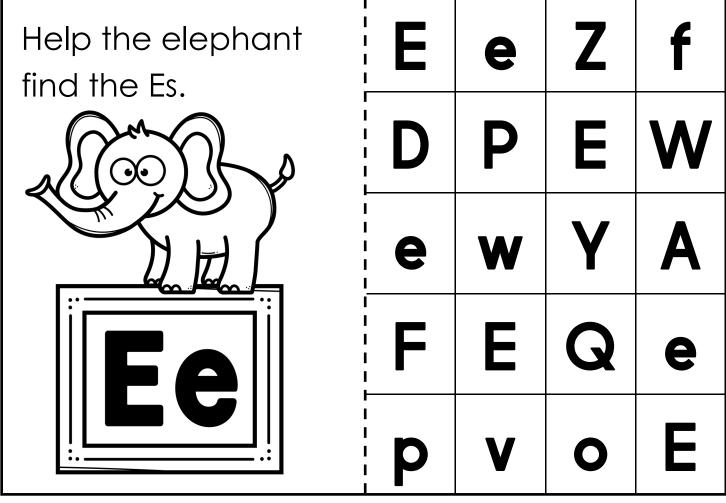
Find the Letter

Directions: Cut out the book as one piece. Fold in half. Cut out cover piece. Glue to the front of the book.

Paste the back of the book to your notebook.

© Homeschool Share

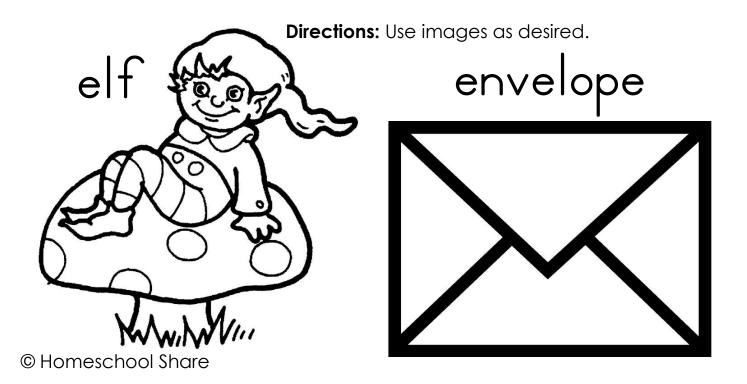





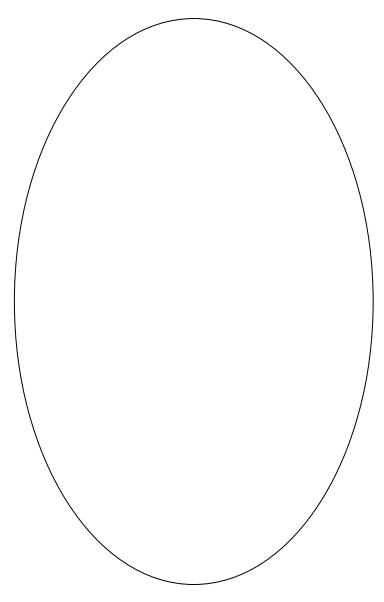
Elephants walking Ee Along the trails Are holding hands Elephant By holding tails Trunks and tails Are handy things When elephants walk In circus rings. Elephants work And elephants play And elephants walk And feel so gay And when they walk-It never fails They're holding hands By holding tails. Poem by Lenore M. Link

Letter Poem

Directions: Paste the poem into your notebook.








Directions: Fold a piece of paper in half (hotdog fold). Paste cover piece ("My Excellent Egg") to the front. Let your student decorate the egg as desired. You can use tissue paper (wad and stick), glitter, paint, sequins, or anything else you can think of! When the egg is finished drying, paste it to the inside of the book.

Look for Letters

Directions: Cut book out as one piece. Fold in half. Let your student hunt for upper and lowercase letters in a magazine or newspaper.

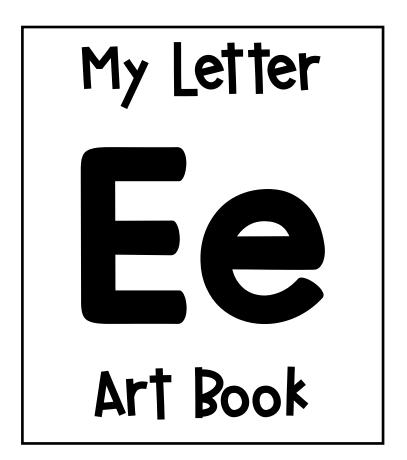
Cut out the letters and paste them in this book.




Art Book

Directions: Decorate letters. Fold in half. Glue cover to the front of the book. Glue back of book to your notebook.

© Homeschool Share





Terms of Use

This product may be used for your own classroom or personal use. It may not be shared as a pdf file, on the web, or in any other way. It should not be recreated or duplicated. © www.homeschoolshare.com

Clipart and Font Credits







BB Fonts KG Fonts