

The Philippines Lapbook

Official Name: Republic of the Philippines

Area (in square miles): 115,831 square miles

Capital City: Manila

Currency: Philippine peso; your student will have to do some research to determine the current exchange rate.

Climate: The Philippines has a hot, wet climate. It is considered tropical, and the average temperature is 81°F.

The Philippines has three seasons: Rainy (July to November), Hot and Dry (February to June), Cool (December to January)

Official Languages: Filipino, English

Common Religions: Most Filipino people are Catholic.

Type of Government: Constitutional Democracy

Leader of the Government: President

Popular Sports: Popular sports include basketball, boxing, billiards, soccer, and volleyball.

Popular Foods: Popular foods in The Philippines include seafood, rice, fruits, vegetables, poultry, noodles, and pork.

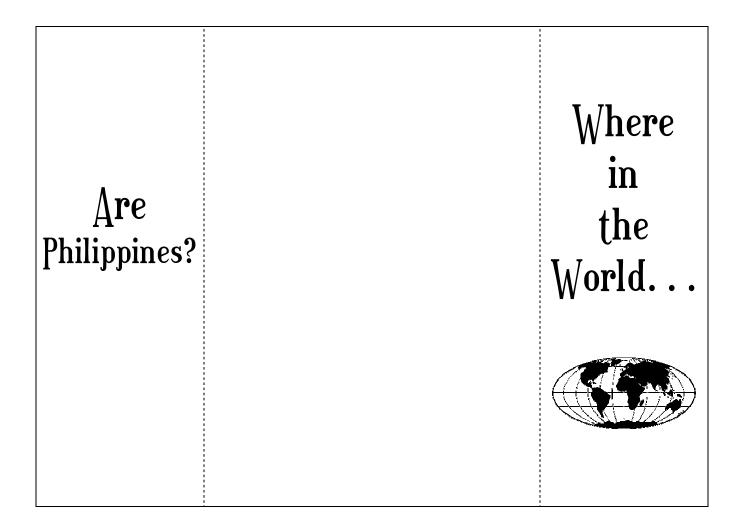
Archipelago: The Philippines is an archipelago (string of islands). It includes over 7,100 islands in southeastern Asia.


Population: For current information, use this website: Population of Countries

Comparing Times: To compare the time in the capital city to the time where you live, use this website: <u>The World Clock</u>

Materials and information on this website may be used for your own personal and school use. <u>Material may not be shared electronically or be used for resale</u>.

© Homeschool Share




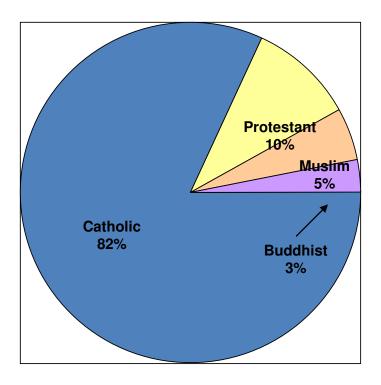


Cut out shutter book and map on solid lines. Fold shutter book on dotted lines so that words are on cover. Glue map into book under shutters.

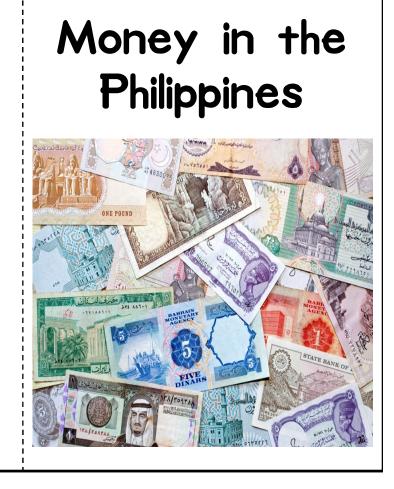
Common Phrases & Words in Tagalog

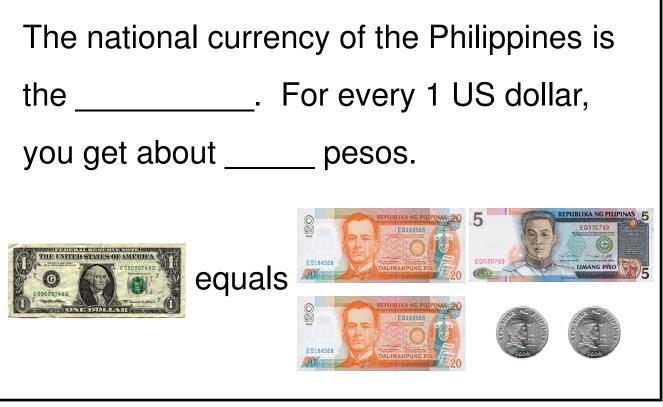
No	Yes	Thank you		Good-bye	Good evening!	Good afternoon!	Good morning!	Hello/How are you?
hindî	00	salamat	(literal - "with your blessing")	paálam	Magandáng gabí!	Magandáng hapon!	Magandáng umaga!	kumustá






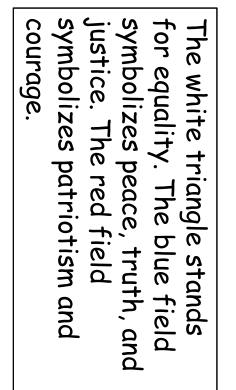
Directions: Cut out book as one piece. Fold in half. Cut out graph and paste it inside the book.

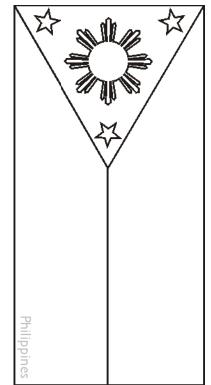





Cut out the book as one piece. Fold in half. Paste information inside book.








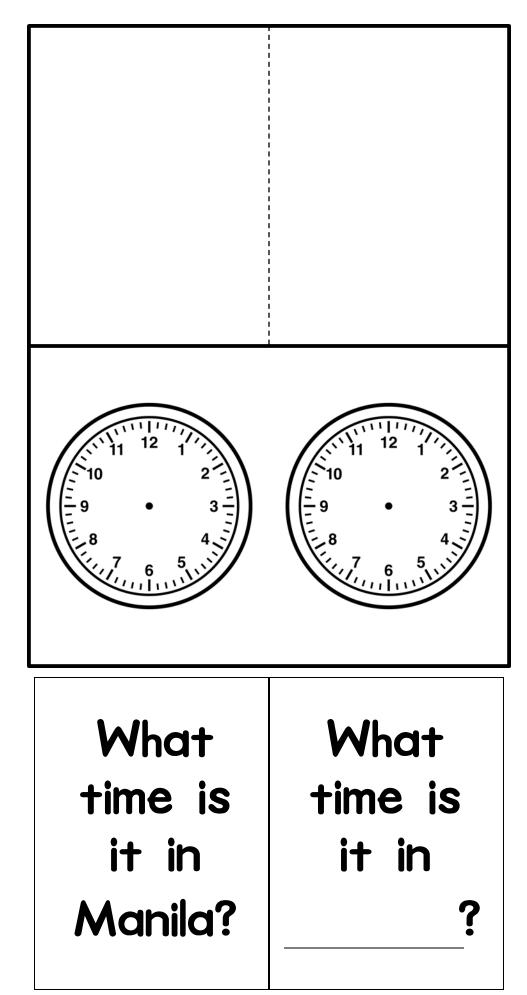
Cut out flag book as one piece. Fold in half. Color flag. Paste the flag and flag information inside the book.



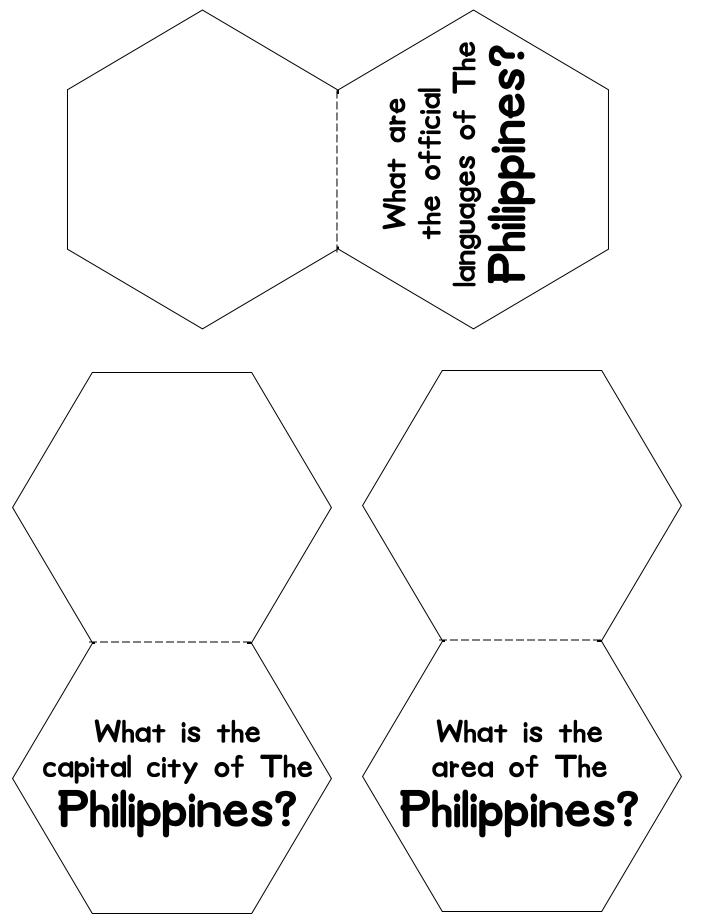


Directions: Cut out book as one piece. Fold in half. Cut out foods. Paste them inside the book.

Cut book out as one piece. Fold in half. Open. Cut slit to form to flaps. Cut out cover pieces and paste them to the fronts of the flaps. In the blank, write the name of your city. Complete the clocks to show the current times (corresponding to the cities on the flaps).



Directions: Cut out each book. Fold books in half.



Directions: Cut out each book. Fold books in half.





© Homeschool Share

using the dotted lines as your guides.

Terms of Use:

This product may be used for your own classroom or personal use. It may not be shared as a pdf file, on the web, or in any other way. © Homeschool Share

Country Lapbooks Copyright Thanks:



Clipart.com