
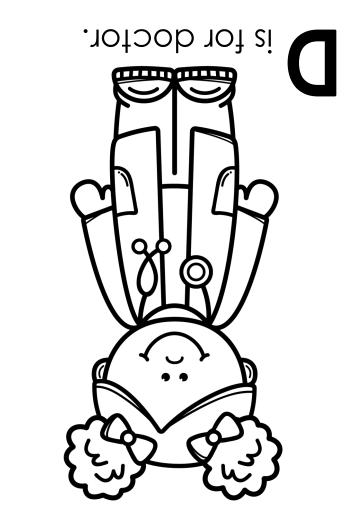

Directions: Cut and paste the D images to the D. Paste the D in your notebook.



Second Se






My Letter Ddi Book

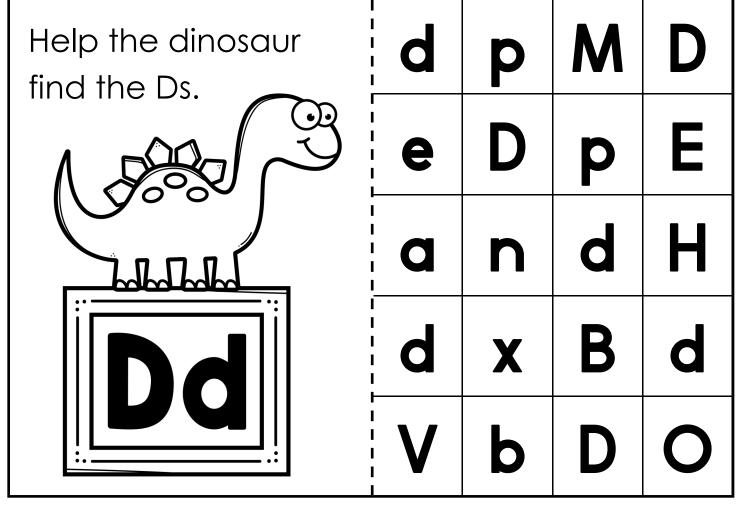
Find the Letter

Directions: Cut out the book as one piece. Fold in half. Cut out cover piece. Glue to the front of the book.

Paste the back of the book to your notebook.

© Homeschool Share





I'd like a different dog
For every kind of weatherA narrow greyhound for a fog,
A wolfhound strange and white,
With a tail like a silver feather
To run with in the night,
When snow is still,
And winter stars are bright.


In the fall I'd like to see
In answer to my whistle,
A golden spaniel look at me.
But best of all for rain
A terrier, hairy as a thistle,
To trot with fine disdain
Beside me down the soaked,
Sweet-smelling lane.



Letter Poem

Directions: Paste the poem into your notebook.

Diddle diddle dumpling, my son John, Went to bed with his breeches on. One stocking off, and one stocking on; Diddle diddle dumpling, my son John.




Letter Poem

Directions: Paste the poem into your notebook.

Dd Donkey


Donkey, Donkey, Old and Grey, Open your mouth And gently bray;


Lift your ears
And blow your horn
To wake up the world
This sleepy morn.



Letter Poem


Directions: Paste the poem into your notebook.





Directions: Use the D pictures in your notebook, as desired.

I have a dog and his name is Rags,
He eats so much that his tummy sags,
His ears flip flop and his tail wig wags,
And when he walks he zig, zig, zags!
Flip, flop, wig, wag, zig, zags!



And so the poor dog had none.

The cupboard was bare;

To give her poor dog a bone.

Went to the cupboard,

Old Mother Hubbard

But when she got there,

I have a dog and his name is Rags, (point to self) He eats so much that his tummy sags, (put hands on stomach) His ears flip flop and his tail wig wags,

(bend wrists and make a flip flop motion)

And when he walks he zig, zig, zags! (make an imaginary "Z" with your finger) Flip, flop, wig, wag, zig, zags! (bend wrists, wriggle hips, make "z")

Letter Poems


Directions: Paste the poems

into your notebook.

Look for Letters

Directions: Cut book out as one piece. Fold in half. Let your student hunt for upper and lowercase letters in a magazine or newspaper.

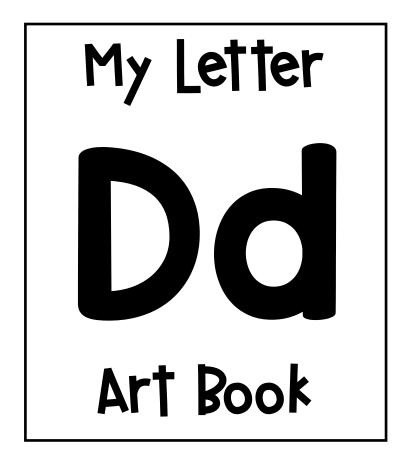
Cut out the letters and paste them in this book.

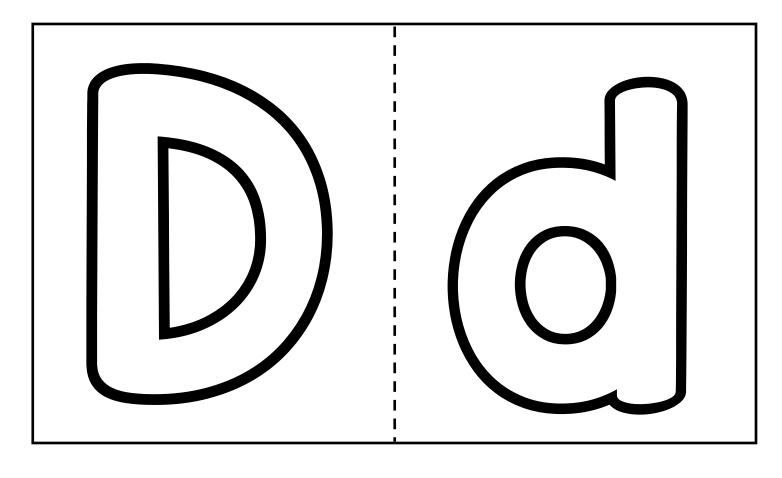


Art Book

Directions: Decorate letters. Fold in half. Glue cover to the front of the book. Glue back of book to your notebook.

© Homeschool Share





Terms of Use

This product may be used for your own classroom or personal use. It may not be shared as a pdf file, on the web, or in any other way. It should not be recreated or duplicated. © www.homeschoolshare.com

Clipart and Font Credits









BB Fonts KG Fonts