

COMPASSION LAPBOOK

L Definition File Folder

Use this file folder to record a definition of the word.

2. I Can Show Compassion Fan

Write examples of ways you can show compassion to other people.

3. Compassion Who's Who?

Read through and discuss the scenarios. Have your student sort them into pockets.

4. Jesus, A Man of Compassion Matchbook

How did Jesus show compassion? Record your answers inside.

5. Word Search

6. Bible Verse Cards

Print the cards and store in the pocket. If desired, use the cards for copywork.

TERMS OF USE

This product may be used for your own classroom or personal use. It may not be shared as a pdf file, on the web, or in any other way. It should not be recreated or duplicated. © www.homeschoolshare.com

CLIPART AND FONT CREDITS







Compassion (Mercy)

Definition

Investing whatever is necessary to heal the hurts of others.

-Character Training Institute

Quotes

"The friend (in) my adversity I shall always cherish most. I can better trust those who helped to relieve the gloom of my dark hours than those who are so ready to enjoy with me the sunshine of my prosperity." Ulysses S. Grant

Verses

Verses to read, discuss, and memorize with your students:

Mark 6:34

Romans 12:15

I Peter 3:8


Hebrews 13:3

Proverbs 19:17

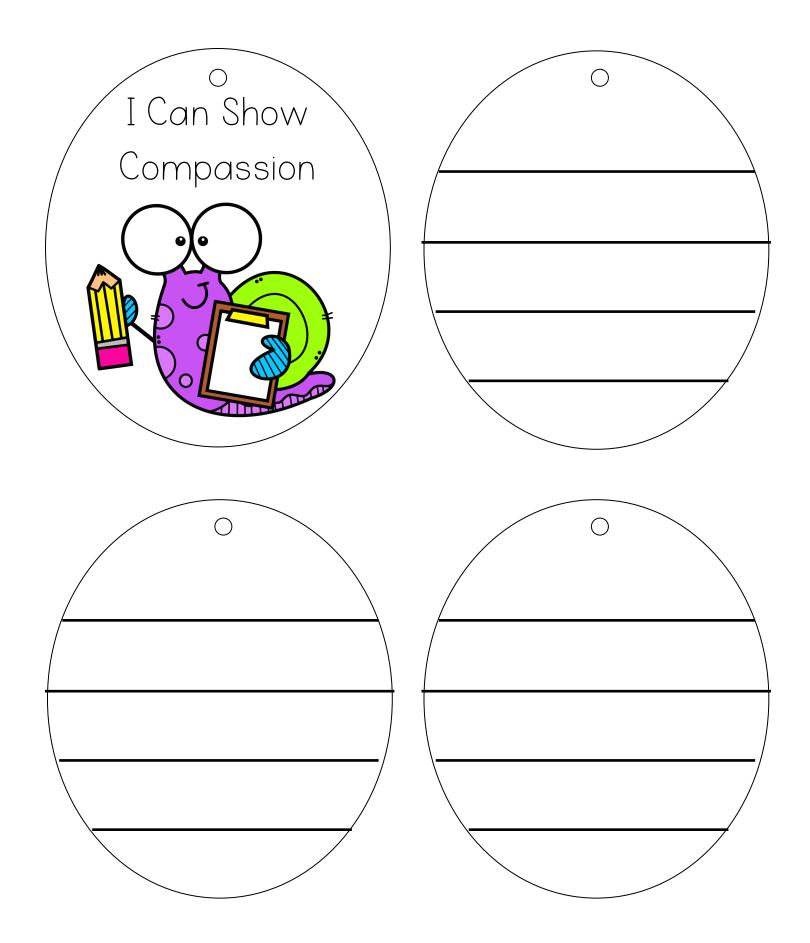
2 Corinthians 11:29

LJohn 3:17

Matthew 10:42.




Directions: Cut book out on solid lines; fold on dotted lines. On the inside of the book, write the definition. Your students can also write what the character quality means in their own words, if desired.



PRINT ON CARDSTOCK. Cut each piece out on the solid black lines. Attach with brass fastener where indicated.


© Homeschool Share



Cut the book out in one piece (along the solid outer lines). Cut the sentence strips out along the solid outer lines.

Fold the short edge of the book up along the dotted line so that the text is to the outside. Attach the pocket to the main portion of the book (on the right and left sides). Fold the "right" portion of the book over along the dotted line so that the pocket is on the inside. Do the same with the "wrong" portion of the book. The center pocket allows your student a storage spot so he can play this "game" again.

Cut book out. Fold on lines (matchbook style).



٥	<u>ر</u>	Z	Z	E	C	Z	0	C	3	٥	E	ם
U	Z	A	В	Z	5	I	Τ	Ι	V	D	R	Z
A	×	I	C	E	5	E	×	E	A	E	W	I
>	E	R	K	E	R	C	R	T	Е	Τ	R	٥
٦	D	E	D	R	8	T	Z	A	D	8	C	Z
I	I	G	Ŧ	A	0	7	0	R	C	E	0	A
8	В	Q	H	*	1	٥	K	E	7	R	×	7
5	7	×	Ь	A	T	Н	7	D	1	E	Z	5
ш	D	C	>	Ь	0	W	Z	I	W	Τ	×	Z
ш	\	I	Τ	1	8	Z	E	8	A	Z	В	ш
ц	D	7	7	1	7	Н	G	Z	В	I	D	٥
Z	0	1	5	5	A	d	W	0	כ	8	٥	Z
8	C	×	٥	5	Н	٦	4	2	A	R	E	ח

CONCERN Words to Find SYMPATHY

CARE


AWARE CONSIDERATE

SENSITIVE

UNDERSTANDING

INTERESTED


KIND



find is completed, fold in half. Cut out cover Directions: Cut on dotted lines. After word piece and paste on front.


Matthew 5:7

Blessed are the merciful, for they will be shown mercy.



Luke 6:36

Be merciful, just as your Father is merciful.



Micah 6:8


He has showed you, O man, what is good.
And what does the LORD require of you?
To act justly and to love mercy and to walk humbly with your God.





Proverbs 31:20

She opens her arms
to the poor and
extends her hands
to the needy.



Cut pocket out as one piece. Fold back up. Wrap flaps around the back and glue down.

